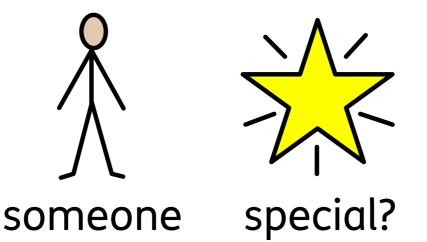



a

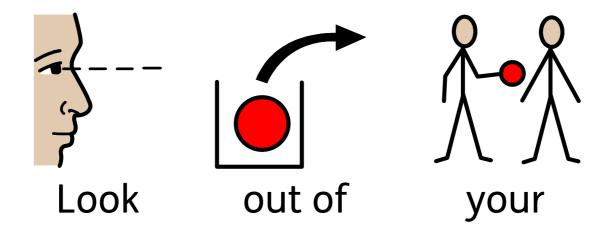





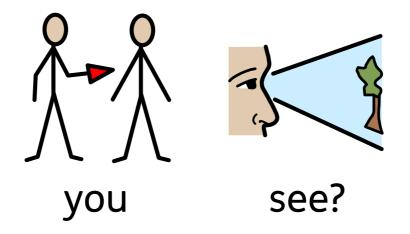


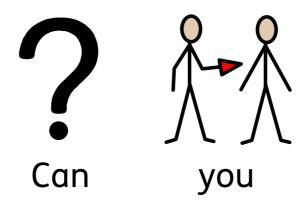


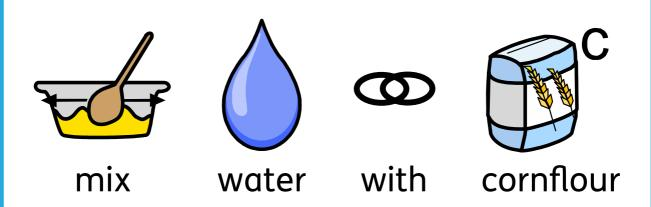






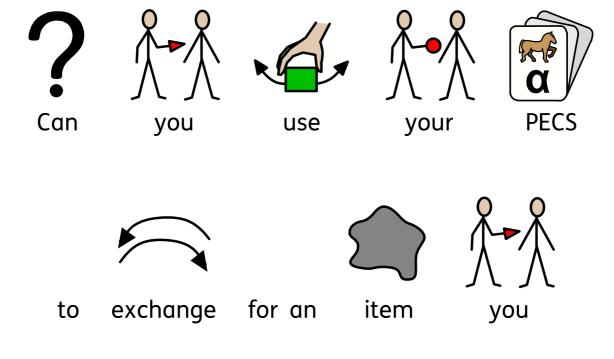










to



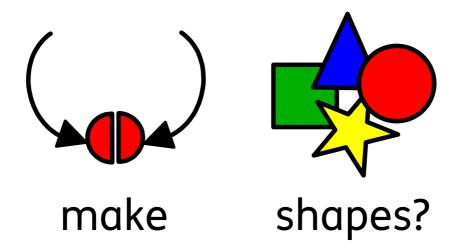


(attached PECS phases in the back of this pack)






some playdough to









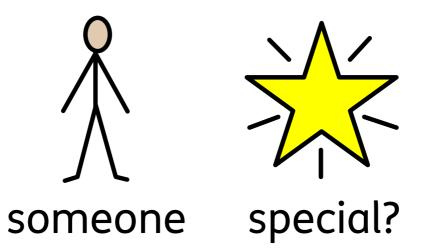
Playdough

recipe

- 2 cups of flour
- •1/2 cup of salt
- •3/4 cup of hot water
- •1 tablespoon of baby oil (or cooking oil)
- •2 tablespoons of cream of tartar
- ·food colouring or spices
 - 1. Combine all dry ingredients
 - Make a well in the middle and add wet ingredients and mix well
 - 3. Roll onto a floured surface and enjoy.







a

